Children & Young People's Services Scrutiny Committee

8 June 2022

Performance Summary Report (key slides)

to the end of April 2022









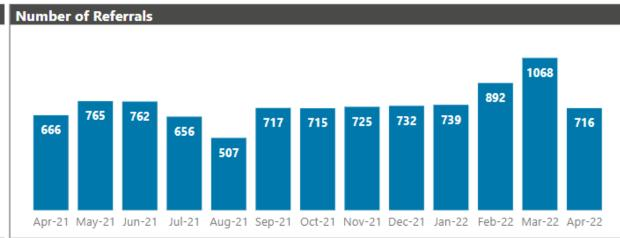




Contacts and Referrals

- □ Decreases across both Contacts and Referrals in April 2022. Rate of Referrals 2020/21 National – 494; Statistical Neighbours – 353; West Sussex – 516
- ☐ Current rolling 12 months rate of referrals (May 21 to Apr 22) 507
- ☐ Conversion rate from Contact to Referral has decreased to 23% (716/3145)
- ☐ Timeliness of Contacts in 3 days has remained high at **96%** (3028/3145)
- ☐ Referrals completed within 1 working day increased to **94%**. (670/716)
- □ 197 children were re-referred to Children's Social Care (28%). Statistical Neighbours and England Re-Referrals 22% (2020/21)



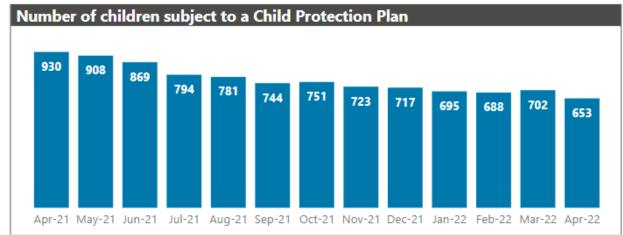


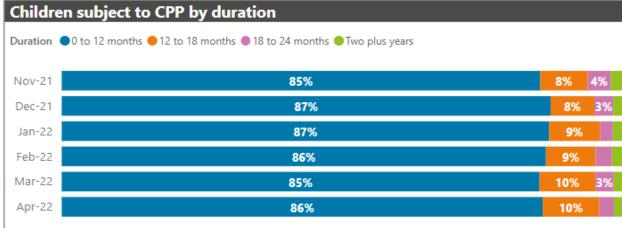




Child Protection (CP) Performance

- Decrease in CP numbers in April 2022 to **653**; 14% (93) have been on a plan for more than 12 months, with 3% (17) of children on a plan for 18 months to 2 years and 2% (10 children) for 2 years or more.
- □ West Sussex Rate per 10,000 = **36.8 Statistical Neighbours 31**; England **41 (2020/21)**
- □ Initial Child Protection Conference (ICPC) timeliness 78% (42/54) Statistical Neighbours 88%; England 83% (2020/21)
- Review Child Protection Conference (RCPC) timeliness 91% (69/76) **Statistical Neighbours 92%; England 93%** (2020/21)
- ☐ Child Protection Statutory Visits 77% (877/1145)
- □ Rolling 12 months (May 21 to Apr 22), 838 children started on Child Protection Plan (CPP); of those 211 were for a second/subsequent time ever which is 22%, and 17 were for a second/subsequent time within 12 months which is 2%.









Children we Care for

- ☐ Decrease in the number of Children we Care for to 866 at the end of April 2022
- ☐ West Sussex rate = 48.8 per 10,000 children **Statistical Neighbours 50**; **England 67 (2020/21)**
- ☐ Decrease in number of Children we Care for starting and ceasing in April 2022
- ☐ Children we Care for Statutory Visiting decreased to 85% (630/746)
- □ 99% (580/589) of Children we Care for have a Care Plan in place and 83% (229/276) have a Pathway Plan
- □ 95% (775/813) of Children we Care for had all of their reviews completed in time during the last 12 months

